

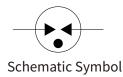
FEATURES

Surface Mounting Design 8.3	*8.3*6.0mm
-----------------------------	------------

- High Current Handling Capability 20000A @ 8/20 μs
- Low Capacitance and Insertion Loss
- | Quick Response and Long Service Life
- Moisture sensitivity level:Level 1



8.3*8.3*6.0mm



APPLICATION INFORMATION

Communication equipment.

- Repeaters, Modems
- | Telephone Interface, Line cards.

Data communication equipment.

AGENCY APPROVALS

lcon	Solderability		
RoHS	Compliance with 2011/65/EU		
HF	Compliance with IEC61249-2-21:2003		
P	Mean lead free		
IR.	UL Certificated E505857		

PRODUCT CHARACTERISTICS

Lead Material	Body Material	Terminal Finish
Copper or Fe-Ni alloy	Ceramics	100% Matte-Tin Plated



ELECTRICAL PARAMETER

Parameter	Condition	Rating	Unit
DC Blocking Voltage 1)	100V/s	60-90	V
Impulse Spark-over Voltage	At 1kV/μs	for 99 % of measured values \leq 600	V
impuise spark-over voltage	At 1kV/μs	Typical values of distribution \leq 550	V
Impulse Discharge Current 2)	8/20µs	20000	А
AC Discharge Current	50Hz, 1S, 10times	20	А
Insulation Resistance	DC=25V	≥1	GΩ
Capacitance at 1MHz	V _{DC} =0.3V	≤ 1.5	pF
Operating and Storage Temperature		-40-125	°C

1) In ionized mode

2) Terms and waveforms in accordance with ITU-T Rec. K. 12; IEC 61643-21

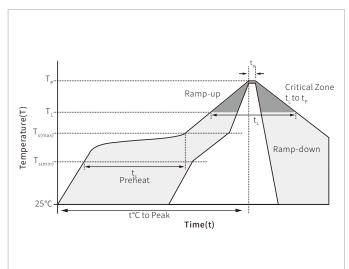
ENVIRONMENTAL RELIABILITY CHARACTERISTICS

Testing items	Technical standards	
High Temperature Storage Test	Temperature: 85°C ; Time:2H	
Low Temperature Storage Test	Temperature: -40°C; Time:2H	
Vibration	Frequency: 10-500Hz ; Amplitude: 0.15mm ; Time: 45min	
Resistance of soldering heat	Temperature: 260±5°C; Time of dip soldering: 10s, 1time	

NOTE: Up-screen program can be specified by customer's request via contacting Semiware service

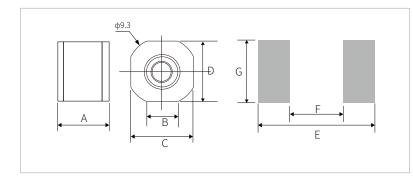
REFLOW PROFILE

	Reflow Condition	Lead-free assembly
	Temperature Min	150°C
Pre Heat	Temperature Max	200°C
	Time(min to max)	60 – 180 secs
Average ra	mp up rate (Liquidus)Temp (T_L) to peak $T_s(max)$ to $T_L - Ramp-up Rate$	3°C/second max
Reflow	Temperature (T _L) (Liquidus)	217°C
Reliow	Time(min to max)(t _s)	60 – 150 seconds
Peak Terr	nperature (T _P)	260 °C
Time within 5°C of actual peak Temperature (tp)		10-30 seconds
Ramp-down Rate		6°C/second max
Time 25°C to peak Temperature (T _P)		8 minutes max.
Do not exceed		260°C



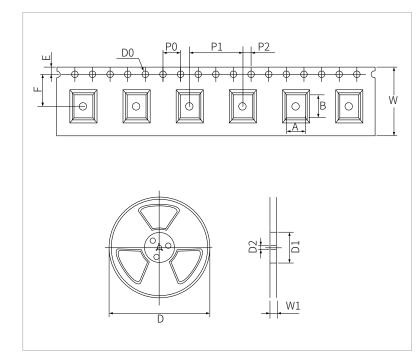


DIMENSIONS AND RECOMMENDED SOLDERING PAD



Ref.	mm	
А	6.0±0.2	
В	4.2±0.1	
С	8.3±0.2	
D	8.3±0.2	
E	7.0	
F	4.0	
G	8.0	

PACKAGE REEL INFORMATION



Ref.	mm	inch
А	6.5±0.1	0.256±0.004
В	8.4±0.1	0.331±0.004
DO	Φ1.5±0.1	Ф0.059±0.004
PO	4.0±0.1	0.157±0.004
P1	12.0±0.1	0.472±0.004
P2	2.0±0.1	0.079±0.004
E	1.75±0.1	0.069±0.004
F	7.5±0.1	0.295±0.004
W	16.5±0.4	0.650±0.016
D	Ф 330.0	Φ13.0
D1	Φ 50Min	Φ 1.97Min
D2	Φ13±0.15	0.512±0.006
W1	16.8±2.0	0.661±0.079

ORDERING INFORMATION

Part Number	Size	QTY/Reel	Reel Size
SG2R09B075	8.3*8.3*6.0mm	600pcs	13"



Headquarters

No.3387 Shendu Road Pujiang I&E Park Minhang Shanghai China 201000

Hotline 400-021-5756

400-021-3730

Web Https://www.semiware.com **Sales Center**

Tel: 86-21-3463-7458 Email: sales18@semiware.com

Customer Service

Tel: 86-21-5484-1001 Email: sales17@semiware.com

Technical Support

Tel: 86-21-3463-7654 Email: fae01@semiware.com

Complaint & Suggestions

Tel: 86-21-3463-7172 Ext: 8868 Email: cs03@semiware.com

By QR Code





Website

Wechat

To find your local partner within Semiware's global website: www.semiware.com © 2022 Semiware Semiconductor Inc.

The content of this document has been carefully checked and understood. However, neither Semiware nor its subsidiaries assume any liability whatsoever for any errors or inaccuracies of this document and the consequences thereof. Published specifications are subject to change without notice. Product suitability for any area of application must ultimately be determined by the customer. In all cases, products must never be operated outside their published specifications. Semiware does not guarantee the availability of all published products. This disclaimer shall be governed by substantive Chinese law and resulting disputes shall be settled by the courts at the place of business of Semiware. Latest publications and a complete disclaimer can be downloaded from the Semiware website. All trademarks recognized.